△ Leuze electronic

the sensor people





Part no.: 540352 BT-SET-240BCS-E Mounting bracket set

Figure can vary

Contents

- Technical data
- Set consists of
- Dimensioned drawings





Technical data

MLD 500, MLD 300 multiple light beam safety devices		
Through-hole mounting		
Clampable		
Turning, 240° Shock absorber		
Metal Plastic		
27279202		
27273701		

Set consists of

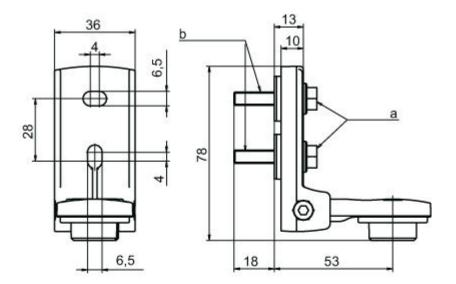
Quantity	Part no.	Designation	Article	Description
1	540356	BT-SET-240BS- E	Mounting bracket	Mounting bracket, at system: Through-hole mounting Mounting bracket, at device: Clampable Type of mounting device: Turning, 240°, Shock absorber Material: Metal, Plastic Shock absorber: Yes
1	540355	BT-SET-240CS-E	Mounting bracket	Mounting bracket, at system: Through-hole mounting Mounting bracket, at device: Clampable Type of mounting device: Shock absorber, Turning, 240° Material: Metal, Plastic Shock absorber: Yes

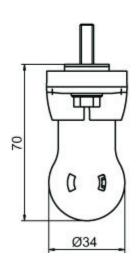
Dimensioned drawings

All dimensions in millimeters



BT-SET-240BS-E swivel mount

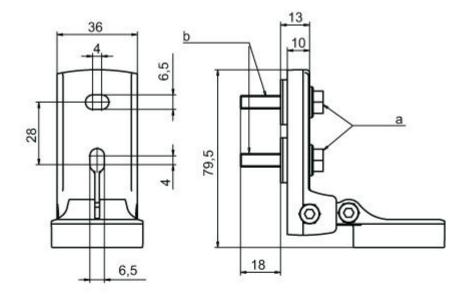


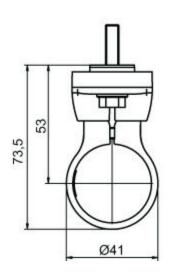


- M6 screw
- Shock absorber, M6 thread



BT-SET-240CS-E swivel mount

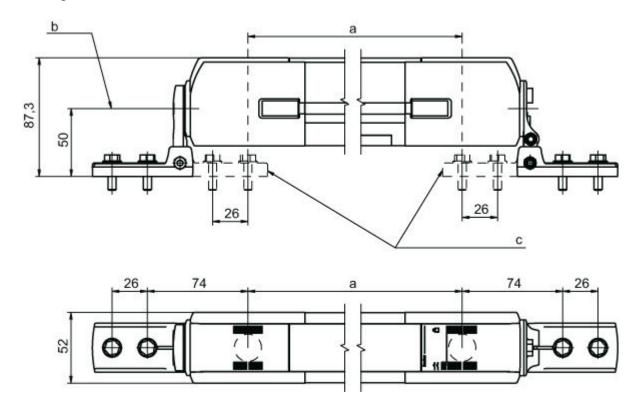




- Shock absorber, M6 thread

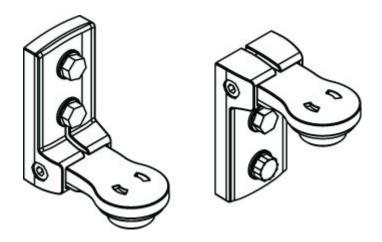


Mounting dimensions



- a b
- Beam spacing Swivel axis Alternative mounting variant

Mounting variants





Mounting variants

